JS Retail Price List		
Account Information		Safespace [®] Hi-L
Date	Account Number	
Account Name	Contact Name	
Phone	Fax	
Email Address		
PO Number	Mark For	
Name		_
Address		Each Safespace Hi-lo is custom fabricated. The image above is an
City	State Zip	example of multiple custom selections.
	ho require the safety of a full enclosure, the Safes of the Siesta Hi-lo, with the peace of mind of a full	

- whatsoever. E1399**
 AI 27 \$35,620 Safespace Hi-lo with standard mattress with PVC cover, main zip opening w/ viewing panel. Solid
 - 27 \$35,620 Safespace Hi-lo with standard mattress with PVC cover, main zip opening w/viewing panel. Solid back wall. Viewing panel in head and foot end, water resistant floor seams. Configuration selections required below.

interior. Hard surfaces are not padded like other products, the design prevents any contact with hard surfaces

ONE selection per side/end is REQI	JIRED: M	ain Side	Oppos	ite Side	Head End	F	oot End
Roll up wall w/ Viewing Panel (Option 1 See pg 3)		N/C	AI 28	\$1,131	N/A		N/A
Nursing Flap (Option 2 See pg 3)	AI 32	\$754	AI 28 AI 32	\$1,131 + \$754	N/A		N/A
Frequent Access Opening (Option 3 See pg 3)	AI 96	\$706	AI 28 AI 96	\$1,131 \$706	N/A		N/A
Nursing Flap & Frequent Access Opening (Option 4 See pg 3)	AI 32 + AI 96	\$754 \$706	AI 28 AI 32 AI 96	\$1,131 \$754 \$706	N/A		N/A
Solid wall without Viewing Panel (Option 5 See pg 3)		N/A		N/C	N/C		N/C
Non-Opening Viewing Panel (Option 6 See pg 3)		N/A	AI 29	\$706	N/C		N/C
'D' shaped Zip Opening w/ Viewing Panel (Option 7 See pg 3)		N/A		N/A AI	31 \$565	AI 31	\$565

www.adaptiveimports.com Safespace Hi-Lo Price Sheet

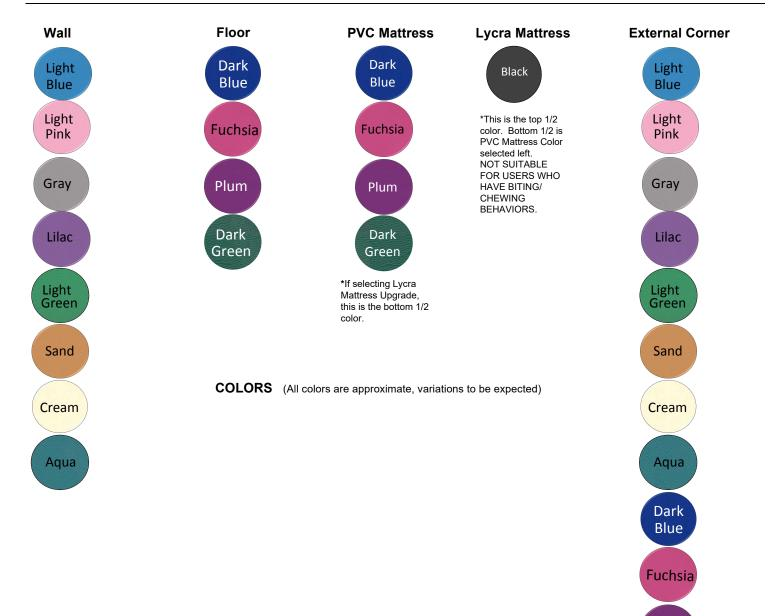


Phone (877) 767-9462 Fax (877) 394-3465

January 1, 2023 Page 1

OPTIONS Cont.

Memory Foam Mattress Upgrade	AI 108	\$539 ** Not suitable for individuals with chewing or biting behaviors.
Foam Wedge and Cylinder 30º (20" tall x36" wide) (9" dia. x 36" wide)	AI 68	\$2,683
Foam Wedge Only 30º (20" tall x 36" wide)	AI 69	\$1,718
Foam Cylinder Only (9" dia. x 36" wide)	AI 70	\$964
Water Resistant Wall Seams	AI 101	\$905





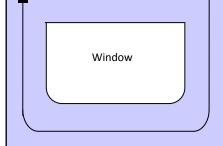
Phone (877) 767-9462 Fax (877) 394-3465

Plum

Main Side and Opposite Side Configurations

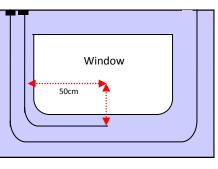
Option 1

The zip is slightly below the top of the mattress. This is the **standard** opening for the **main** side and **optional** for the **opposite side.** (AI 28)



Option 3

The main zip is slightly below the top of the mattress. The frequent access opening zip is 8" above the top of the mattress and opens 20" along the mattress length. (AI 96)

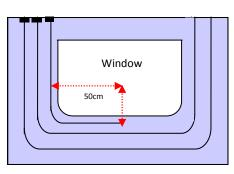


Option 2

The main zip is slightly below the top of the mattress. The nursing access panel zip is 6" above the top of the mattress. (AI 32)




The main zip is slightly below the top of the mattress. The nursing access panel zip i s6: above the top of the mattress. The frequent access opening zip is 8"" above the top fo the mattress and opens 20" along the mattress length. (AI 32 + AI 96)



Window

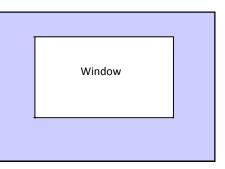
Option 5

The standard configuration of the opposite side is a solid wall without window. Option 5 = solid panel for both opposite wall and Head/Foot selection.



Option 6 Non Openin

Non Opening viewing panel along opposite side. (Al 29)



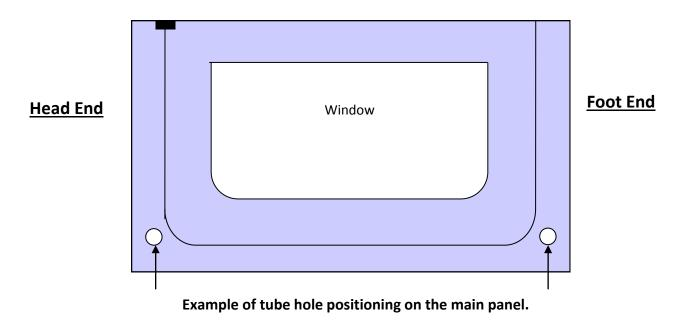
Head and Foot End Configurations

Option 6 Option 5 Option 7 Optional solid wall in Standard Optional 'D' shaped zip opening for head or foot end for a configuration of Window Window lower stimulation Head and Foot Head and/or Foot environment. end. Non opening end. (AI 31) viewing panel. (No Charge)

www.adaptiveimports.com Safespace Hi-Lo Price Sheet January 1, 2023 Page 3



Phone (877) 767-9462 Fax (877) 394-3465



Options for tube holes: Tube holes will be made 1" diameter unless you otherwise specified.

```
AI 30 Tubing Holes 1" each
                     1
                         2 3
                                4
                                    5
                                       6
                                            $118 ea
```

Which panel on are the tube holes to be positioned?	Number of tube holes required	Diameter if different to standard 1"
Front Panel- head end		
Front Panel- foot end		
Back Panel- head end		
Back Panel- foot end		

Zip Covers AI 20

2 3 1 4 5

\$118 ea 6

Zip covers can be sewn on one end of the zipper seam inside the compartment to prevent the occupant from accessing the backside of the zipper. Describe locations below.



Phone (877) 767-9462 Fax (877) 394-3465

Specifications

Internal dimensions *

- Internal dimensions: 78" x 36"
- Internal height foam floor to ceiling = 50"
- Internal height top of mattress to ceiling= 44"
- Mattress thickness: 6"
- *Custom Sizes available

Roll up Wall Opening

- Length: 62"
- Height: 41"

Sleeping Surface Height Adjustment

• 23" - 39" (Floor to Mattress Surface)

Clearance required from hard surfaces

- Total sideways travel for Hi-Lo movement: 4.5" (In head/foot direction due to lift mech. design)
- From top of external frame to room ceiling: 6"
- The front and rear opening panels need to be positioned at least 22" away from any wall or other hard surfaces
- The head and front panels need to be positioned at least 10" away from any wall or other hard surfaces
- Minimum room ceiling height required: 93"

Safe Working Load

- Standard model: 220 lbs
- Heavy Duty : 550 lbs

**It is the responsibility of the CRT provider to determine the HCPCS code most appropriate for each circumstance. The HCPCS codes for reference only and are not to be deemed as legal advice. Actual coding and coverage varies by funding entities and the use of HCPCS does not guarantee coverage or payment.

www.adaptiveimports.com Safespace Hi-Lo Price Sheet January 1, 2023 Page 5



External dimensions

- Length x width x height: 84" x 46" x 54"
- External height at full extension Floor to top: 87"
- External height at lowest position Floor to top: 71"

Phone (877) 767-9462

Fax (877) 394-3465